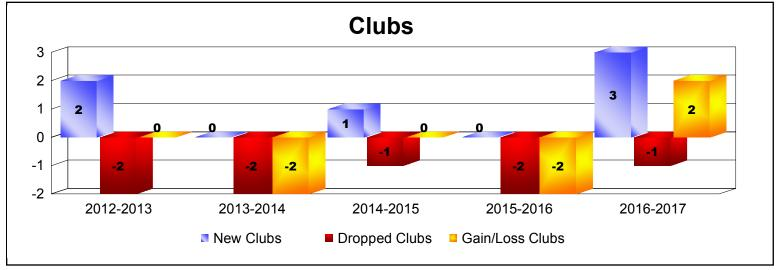
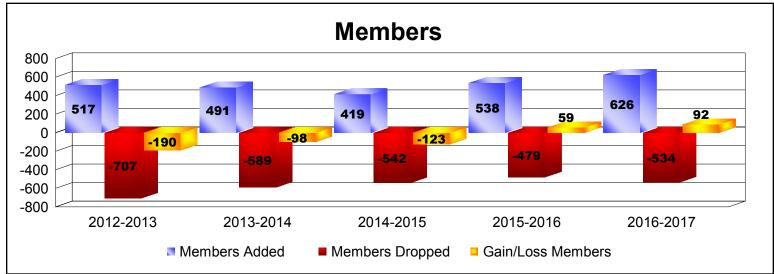
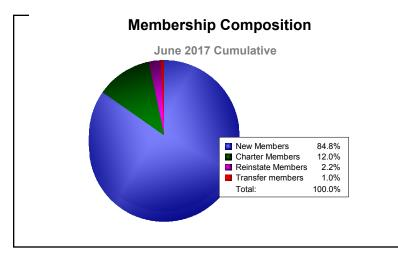
District 354 F

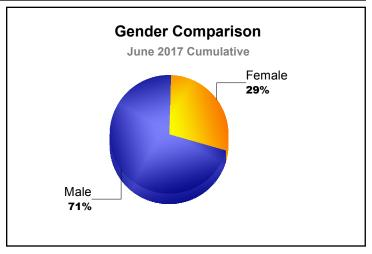
As of June 2017 Cumulative

Year	New Clubs	Dropped Clubs	Gain/ Loss Clubs	New Members	Charter Members	Reinstate Members	Transfer Members	Total Member Added	Total Members Dropped	Gain/ Loss Members
2012-2013	2	-2	0	425	46	28	18	517	-707	-190
2013-2014	0	-2	-2	443	5	27	16	491	-589	-98
2014-2015	1	-1	0	360	34	19	6	419	-542	-123
2015-2016	0	-2	-2	499	8	18	13	538	-479	59
2016-2017	3	-1	2	531	75	14	6	626	-534	92
Average	1	-2	0	452	34	21	12	518	-570	-52









MBR0065 Page 1 of 1 7/21/2017 12:50:42PM